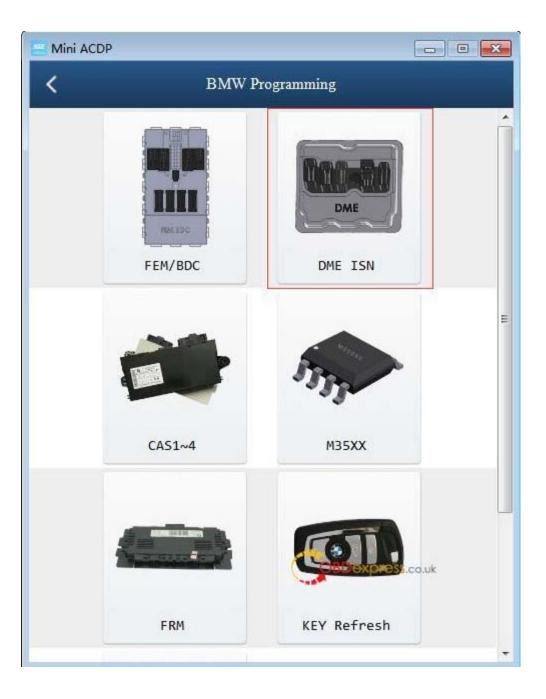
# Yanhua Mini ACDP read write DME ISN newest list + how to do?

Enter PC- <u>ACDP software</u> (Using computer, you can also run with one mobile phone). Click on "BMW", then "DME ISN".





### 1. OBD /CAN Mode Read /Write ISN:

Read /Write N55 DME ISN (Supports F Chassis)

Read /Write N20 DME ISN (Supports F Chassis)

Read /Write N13 DME ISN (Supports F Chassis)

Read /Write S63TU DME ISN (Supports F Chassis)

Read /Write N63TU DME ISN (Supports F Chassis)

Read MSV80 /MSV801 DME ISN

Read MSD80 /MSD802 DME ISN

Read MSD81 /MSD812 DME ISN

Read MSD851 DME ISN (Currently supports E chassis)

Read MEV1722 DME ISN (Supports E chassis)

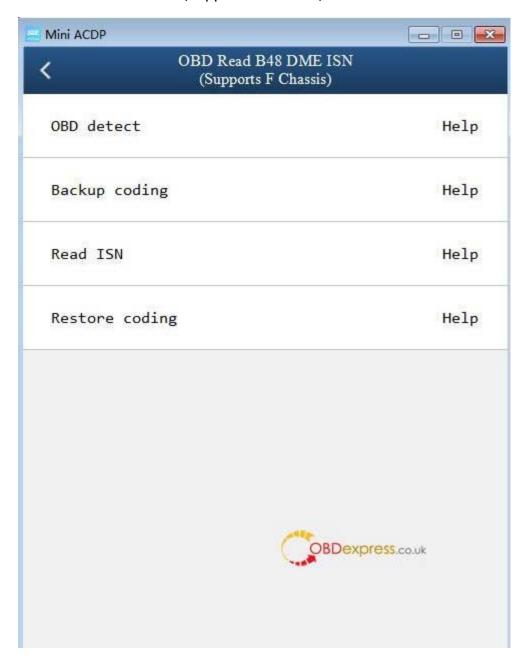
Read N62\_TUE2 DME ISN (Supports E chassis)

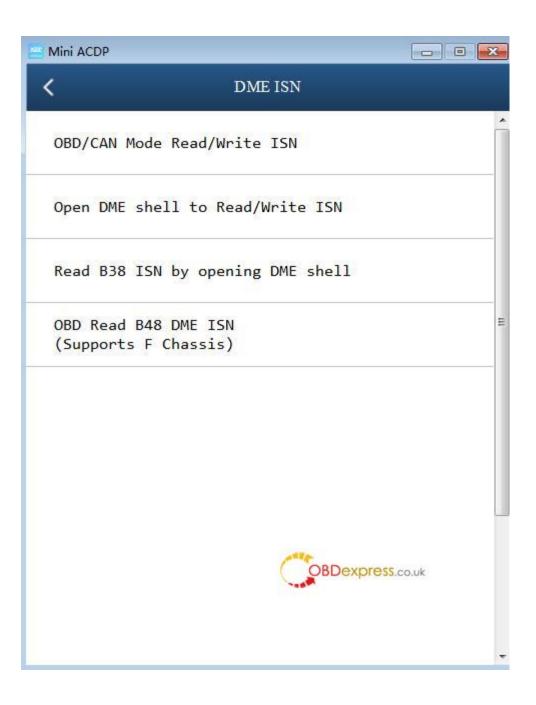
Read MEV9N46 DME ISN (Supports E chassis)

Read MEV9N46L DME ISN (Supports E chassis)

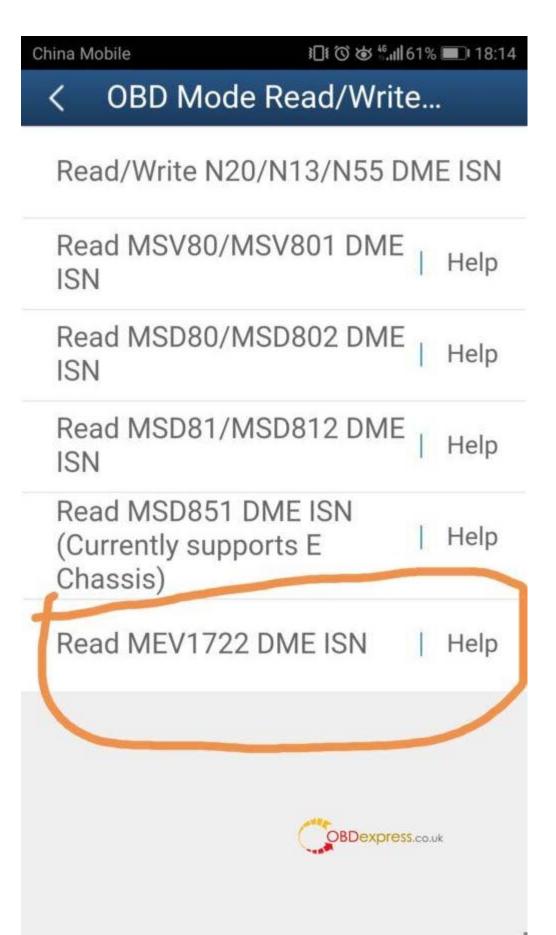
Read MSV70 DME ISN (Supports E chassis)

Read MSS60 DME ISN (Supports E chassis)









2. Open DME shell to read /write ISN:

### 1) E series

DDE70\_EDC17C06

DDE701—EDC17C50

DDE71\_EDC17CP02

DDE721—EDC17C41

DDE73\_EDC17CP09

DDE731—EDC17CP45

MEVD17(N55)

MEVD1724(N20)

MEVD1726(N55)

MEVD1729(N20)

MSV80

MSD80

MSD81

MSD85



# 2) F series

DDE701A

DDE701P

DDE721B
DDE721P
DDE73A
DDE731A
DDE741A
DDE751A
MEVD172(N55)
MEVD1726(N55)
MEVD1724(N20)
MEVD1725(N13)
MEVD172G(N55)
MEVD172S(N55)
MEVD172P(N20)
MEVD1728(S63)
MEVD1729(N20)
MSD85
MSD85HY
MSD87
MSV90
3) R series

MEV1722

MED172

DDE701\_EDC17C50

MEVD1727

# 4) M series

**BMSX** 

# 3. Read B38 ISN by opening DME shell.

Reading ISN

Read EEPROM

Write EEPROM

Open HEX Editor



4. OBD Read B48 DME ISN (Support F chassis).

**OBD** detect

Backup coding

### Read ISN

Restore coding



Yanhua Mini ACDP has a frequent update, so more and more will be added without any doubt.

