iLink400 Update Guide

iLink400 Full System Single Make Scan tool is the most cost-effective professional multi-system scan tool that delivers OE-level diagnosis for all electronic systems of different car brands.

It does not only include basic functions such as read/erase codes and live data, but also it's capable of advanced functions such as actuation, adaptation and programming. In addition, it lets you to access the most commonly required service features such as Oil service Light Reset, Throttle Body Alignment, Electronic Parking Brake Service, Battery configuration, Steering Angel Sensor Calibration, CBS correct and much more.

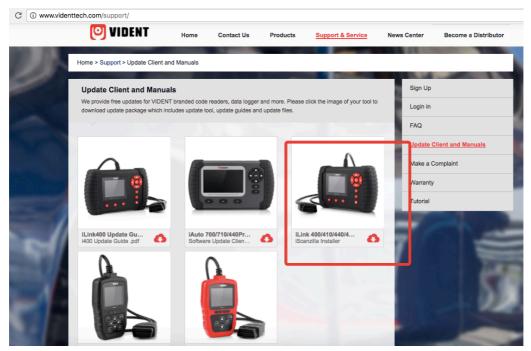
All iLink400 scan tool will be shipped without any Software installed. You can install any software from the following list at your choice by the update client iScanzilla.

Sub-models for Selection	Coverage	Sub-models for Selection	Coverage
i400 Full System Scan tool - AU Ford	AU Ford	i400 Full System Scan tool -Mazda	Mazda
i400 Full System Scan tool - Ford	Ford, EU Ford	i400 Full System Scan tool - VW & Audi & SEAT & Skoda	VW, Audi, SEAT, Skoda
i400 Full System Scan tool - BMW & MINI	BMW, Mini, Rolls Royce i400 Full System Scan tool -Jaguar & Land Rover		Jaguar, Land Rove
i400 Full System Scan tool - Chrysler	Chrysler	i400 Full System Scan tool -Volvo	Volvo
i400 Full System Scan tool - Fiat & Alfa Romeo	Fiat, Abarth, Alfa Romeo, Lancia	i400 Full System Scan tool -Aston Martin	Aston Martin
i400 Full System Scan tool - GM	GM	i400 Full System Scan tool -Ferrari	Ferrari
i400 Full System Scan tool - Vauxhall & Opel	Opel, Vauxhall	i400 Full System Scan tool -Peugeot	Peugeot
i400 Full System Scan tool -Honda	Honda, Acura	i400 Full System Scan tool -Citroen	Citroen
i400 Full System Scan tool -Hyundai & Kia	Hyundai, Kia	i400 Full System Scan tool -Mercedes Benz	Mercedes Benz
i400 Full System Scan tool -Holden	Holden	i400 Full System Scan tool -SsangYong	SsangYong
i400 Full System Scan tool -Porsche	Porsche	i400 Full System Scan tool -Subaru	Subaru
i400 Full System Scan tool -Toyota & Lexus	Toyota, Lexus, Scion	i400 Full System Scan tool -Renault	Renault,Dacia
i400 Full System Scan tool - Maserati	Maserati		

1 Software Update

1.1 Step One- Install the Update Client

1. Visit www.videnttech.com to download the update client from http://www.videnttech.com/support/



2. The file downloaded will be a compressed zip file. Open that file and run the installer inside it.

Alternatively, you can install the update client from the CD that comes in the product package.

1.2 Step Two - Create Your Vident Account.

Firstly you need to create an account with Vident.

1. Once installed, boots up the iScanzilla software, click the Register button.

Source:	UIDENT
delater delater journalet	Image: Stay signed in Forget password Sign in Register

2. Fill out the registration form and submit.

Create Account Create a new Vident online account here.* Indicates	s required field
*User ID :	
*Password :	* Confirm Password :
*First Name :	*Last Name :
Address :	State/Province :
City :	*Country :
*Phone :	*Email :
*Captcha :	Click image to refresh
	SUBMIT

Alternatively, you can click the Sign Up button on the right upper side of our website to create an user account.

			videnttech.con	n	Ċ	
				Sign	up Log in	Q
VIDENT	Home	Contact Us	Products	Support & Service	News Center	Become a Distributor

1.3 Step Three – Register Your product

1. When logged in iScanzilla, click the 'Register Products' icon.

My Updates	불 Register Pr	oducts 🦾 My Profile	Support Tickets	Software Managemen
Item 001	Serial Number 7003150000232	Password 455852		
001	1003130000232	40002		

2. On the 'S/N Registration' tab, put a tick in the box marked '001' then enter the product's serial number & password, and click Submit. Please connect the scan tool with computer through the USB cable, select Setup > About to check the Serial Number and 'Register Password''.



Product Serial Number 7000315001361 Register password:0016b3 Copyright(C)2016 Vident Technology Co., Ltd All rights reserved

3. A confirmation box should be shown confirming successful registration.

Alternatively, you can register the product in the member center when logged in on our website.

ducts Support & Service Center ., Welcome! .ogin: ate : 11:51:55 22/12/2017 Overview		Member Center Logout P of This Login: 219.133.69.115 bate of Last Login: 11:51:55 22/12/2017	Shopping C
. , Welcome! .ogin: ate : 11:51:55 22/12/2017			
Login: ate: 11:51:55 22/12/2017			
ate: 11:51:55 22/12/2017			
	D	ate of Last Login: 11:51:55 22/12/2017	
Overview			
Open Orders: 0Piece		Update News: 0Piece	
ews			
roduct: i400-VAG	Number: 1	Available Updates:Detail	
erial Number	Registration Date	Expiration Date	
400315999999	11:54:30 22/12/2017	11:54:30 22/12/2020	
	roduct: i400-VAG erial Number 400315999999	erial Number Registration Date	erial Number Registration Date Expiration Date

1.4 Step Four – Download and Install Diagnostic Software

1. Now close the iScanzilla software, remove the TF card from your tool (making sure the tool is turned off first!) and connect it to the PC via a TF card reader.

2. Once Windows has detected the TF card, run the iScanzilla software and login again. After a few seconds, a list of the available software updates will appear.

iScanzilla V1.	00		🖨 - ×	
🛖 My Updates	불 Register Pr	roducts 🦯 🚣 My Profile 🦯 🍸 Support Tickets	Software Management	
BMW	BMW V10.00 2017-04-25	BMW: Initial Release		
CHRYSLER	CHRYSLEP V10.00 2017-04-25	CHRYSLED: Warning: You are trying to update a ilink400 scanner. You are allowed to select and install any one of the vehicle software from	٢	
CITROEN	CITROEN V10.00 2017-04-25	the available update list free of charge and in future you are allowed to install updates of the selected brand only. In case you want to install any other vehicle software, please contact us or sign in your member center to place an order of buying extra software.	٢	
FERRARI	FERRARI V10.00 2017-04-25	确定	٢	
C TAT	FIAT V10.00	FIAT: Initial Release	Refresh	,
		Select Serial Number 7100315001357 Update All y Co., Ltd All rights reserved	www.videnttech.com	

Please select only one software you want to update, as you can ONLY have access to the update of this manufacturer in the future once it's been selected initially. In case you want to install any other vehicle software, please contact us or sign in your member center to purchase. Please refer to next chapter to buy extra software.

3. Click the Update button to download and install the software.

iScanzilla V1.	00			х
🔶 My Updates	Register Products	My Profile	Support Tickets 🛛 🔬 Software Manag	ement
BMW	BMW V10.00 2017-04-25	BMW: Initial Release	۲	E
CHRYSLER	CHRYSLER V10.00 2017-04-25 118.69 MB	CHRYSLER: Initial Release	Installing	%
CITROEN	CITROEN V10.00 2017-04-25	CITROEN: Initial Release	۲	
FERRARI	FERRARI V10.00 2017-04-25	FERRARI: Initial Release	۲	
Select SD Card	FIAT V10.00 0/1 K: (14 7 GB) Select Selec	FIAT: Initial Release	Update All Refresh	-
)16 Vident Technology Co., Ltd		www.videnttech.	com

4. Once the software installed, you can go to Software Management to review the installed software.

2 Buy Extra Software

iLink400 is authorized with one free software when delivery and can cover up to six vehicle makes. More software can be added anytime at extra cost. You can contact the reseller or following the steps below to buy extra software.

Buy Extra Software

Step 1/6

1. Log in at our website www.videnttech.com and go to your Member Center, click Registered Products.

	itact us Products Support & Service News Co	enter	Member Center Logout 🄀 Shopping Ca
E Registered Products	Member Center		Exi
E Register New Products	Dear wang , Welcome!		
i≣ Update Messages	IP of Last Login: 47.90.103.215	IP of This Login:	47.90.103.215
i≣ Make a Complaint	Register Date: 10:44:14 21/08/2017	Date of Last Logi	in: 10:44:14 21/08/2017
i≣ Orders	Account Overview		
E Profile E Reset Password	Open Orders: 4Pieces	Update	News: OPiece
E Payment Instructions	Update News		
	1 Product: i440	Number: 1	Available Updates:Detail
	Serial Number	Registration Date	Expiration Date
	7000315001362	22:07:22 20/09/2017	22:07:22 20/03/2019
	2 Product: i400-ASTONMARTIN	Number: 1	Available Updates:Detail

Buy Extra Software

Step 2/6

2. Find the iLink400 serial number you wish to adds extra software and click the Software Details

	ntact us Products Support & Ser	rice News Center Me	ember Center	Logout	Shopping Cart
E Registered Products	Product Information			Bacl	k Back To Menu
E Register New Products					
≡ Update Messages		i440			
	~	Serial Number: 4400315001363			
i≣ Make a Complaint	a	Registration Date: 16:40:54 18/09/2017			
i≣ Orders		-			
i≡ Profile		License Valid Period: 16:40:54 18/09/2017~16:40:54 18/03/20	119		
E Reset Password		Software Detail			
E Payment Instructions		1440			
		Serial Number: 7000315001362			
		Beristerius Dete: 20:07:00 20/00/2017			
		Registration Date: 22:07:22 20/09/2017			
		License Valid Period: 22:07:22 20/09/2017~22:07:22 20/03/20	19		
		Software Detail			

Buy Extra Software

3. You will see all software already installed on this tool as well as all software available to add. Select the software you need and click Add To Cart button.

E Registered Products	Software Details	7000315009999				Back Back To Mer
E Register New Products	Click here to download th	ne update client and st	art the upgrade.			
■ Update Messages	Software	Version	Release Date	Language	Status	Action
E Make a Complaint	ASTONMARTIN	V10.00 •	25/04/2017	EN •	Add To Cart	Upgrade Log
Orders	BMW	V10.00 •	25/04/2017	EN •	Add To Cart	Upgrade Log
Profile	CHRYSLER	V10.00 •	25/04/2017	EN •	Latest	Upgrade Log
E Reset Password	CITROEN	V10.00 •	25/04/2017	EN 🔻	Add To Cart	Upgrade Log
Payment Instructions	FERRARI	V10.00 •	25/04/2017	EN 🔻	Add To Cart	Upgrade Log
	FIAT	V10.00 •	25/04/2017	EN 🔻	Add To Cart	Upgrade Log
	FORD	V10.00 •	25/04/2017	EN •	Add To Cart	Upgrade Log
	FORDAU	V10.00 •	25/04/2017	EN 🔻	Add To Cart	Upgrade Log
	GM	V10.00 •	25/04/2017	EN 🔻	Add To Cart	Upgrade Log
	HOLDEN	V10.00 •	25/04/2017	EN 🔻	Add To Cart	Upgrade Log
	HONDA	V10.00 •	25/04/2017	EN •	Add To Cart	Upgrade Log

Buy Extra Software

Step 4/6

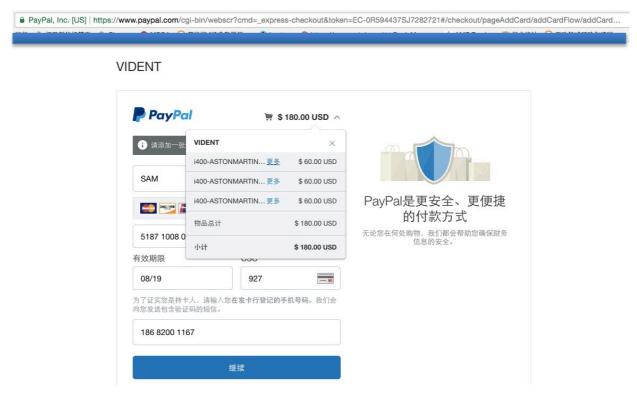
4. You can manage your shopping cart by clicking Delete to delete the software that you don't need or click Continue Shopping to go back to Member Center page to add more into the cart.

VIDENT	Contact us	Products	Support & Service	News Center			Member Center	Logout	Y Shopping Cart
My Shopping Cart									
17	Add to cart			2 Review Order			3 Confirm a	nd Pay for (Drder
Product				Quantity	Price	Subtotal	Action		
i400-ASTON	MARTIN-70003	15006666-BM	w	1	<mark>\$</mark> 60.00	\$ 60.00	Delete		
i400-ASTON	MARTIN-70003	15006666-FEI	RRARI	1	<mark>\$</mark> 60.00	\$ 60.00	Delete		
i400-ASTON	MARTIN-70003	15006666-GM		1	\$60.00	\$ 60.00	Delete		
				Total Number of Softw	are: 3Pieces	Total Amount: \$	180.00		
							Continue Shopping) Pro	oceed to Checkout
						_			

Buy Extra Software

Step 5/6

5. Continue to process the payment and check out through Paypal.



Buy Extra Software

Step 6/6

6. Log in the update client iScanzilla. When the payment has been made successfully, the software you purchased would be listed in the available updates list for you to download.

				● - X			
0 -	My Updates	Register Products	My Profile	Support Tickets 🛛 🚮 Software Management			
	ASTON	V10.00 2017-04-25	Initial Release				
	BMW	BMW V10.00 2017-04-25	BMW: Initial Release	٢			
	FERRARI	FERRARI V10.00 2017-04-25	FERRARI: Initial Release	٢			
	GM	GM V10.00 2017-04-25	GM: Initial Release	۲			
	CHECK	OBDII V10.00 2017 04 25	OBDII: Initial Release				
			Serial Number 7000315006666 •	itial Release M: itial Release BDII: itial Release Vupdate All Refresh			
-	Copyright(c) 2016 Vident Technology Co., Ltd All rights reserved www.videnttech.com						

3 Software Renewal


If your free updates ran out, your tool will continue to function - it will not 'time out' - but you will no longer be able to access the update servers. Should you wish to continue updating your tool, you will need to purchase an update package. Please go to our website and log in to process the purchasing.

4 Printing Data

It's very easy to print out the test result through iScanzilla.

1. Click the

Button located on the upper side of iScanzilla. You can enter the print screen without logging in iScanzilla.



2. All data saved/stored in the TF card would appear on screen.

Print				X
□ Item	Vehicle Software	Test Path		File Size
001	OBDII			137.0 B
		Print	Delete	

3. Tick a piece of data to either review it or print it out.