

 B-2, Tsinghua Science Park. North Section of High-tech Industrial Zone, Nanshan District, Shenzhen, 518000, P.R. China

TOYOTA 8A NON-SMART KEY ALL KEYS LOST

PROGRAMMING CABLES CONNECTING METHODS

①Development Background

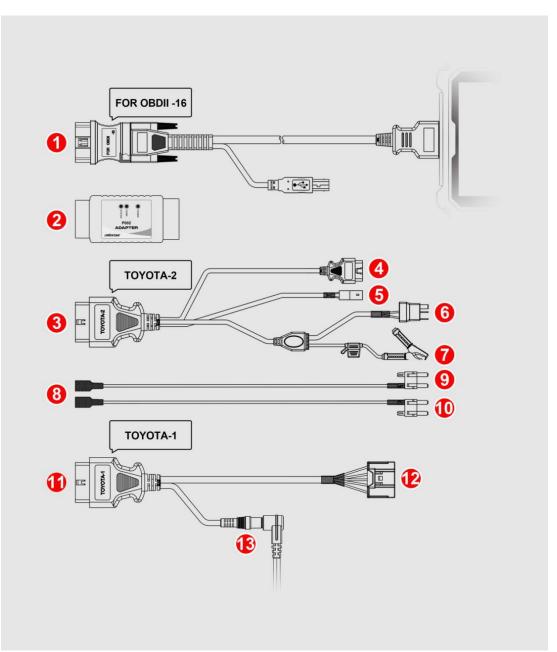
In normal situation, TOYOTA 8A H blade keys can' t be added or erased in all keys lost except changing expensive new IMMO box. So TOYOTA all keys lost cables are developed, by which diagnostic device can read IMMO data and make master key to start the vehicle. The master key will help adding and erasing keys.





 +86 755 86707161 www.obdstar.com
 B-2, Tsinghua Science Park, North Section of High-tech Industrial Zone, Nanshan District, Shenzhen, 518000, P.R. China

②Equipment Overview



- 1. Diag cable OBD connector(male)
- 2. P002 adapter
- 3. Connect P002 connector(female)
- 4. Connect vehicle OBD diag connector(male)
- 5. Lock plug
- 6. Relay plug
- 7. Battery clip(positive pole)
- 8. Jumper plug(relay)
- 9. Jumper plug(fuse blue)



- 10. Jumper plug(fuse brown)
- 11. Connect P002 connector TOYOTA-1 female (BENCH)
- 12. Connect ECU connector TOYOTA-1 female (BENCH)
- 13. TOYOTA-1 cable 12V power supply(BENCH)

③Support Car Models

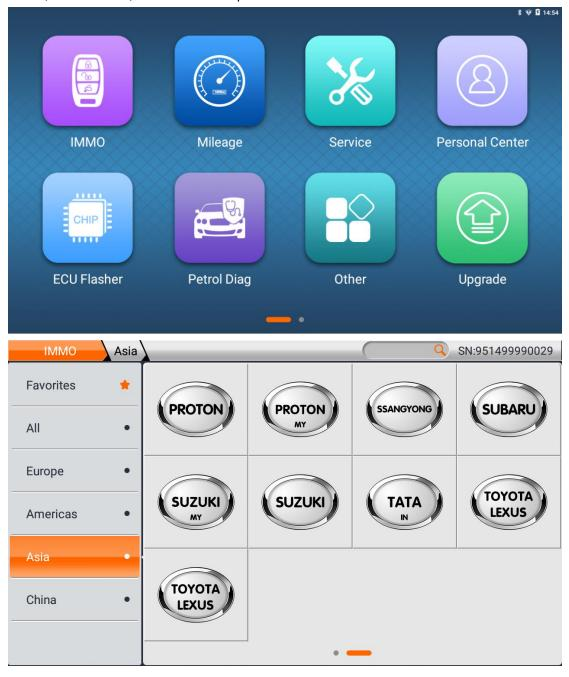
Work on RAV4, HILUX, CROWN KLUGER, COROLLA, CAMRY, LEVIN, PRADO, REIZ IMMO transponder no need to disassemble all keys lost and IMMO box BENCH mode all keys lost. Warm tips: not support partial US 8A H car models currently.



(4)All Keys Lost Programming

Operation steps

IMMO ⇒ Asia ⇒ TOYOTA LEXUS ⇒ TOYOTA/LEXUS V32.45 ⇒ Manual Select System ⇒ BLADE ⇒ TYPE3(WHIT H 8A/8E) ⇒ EUROPE⇒Europe



OBDSTAR [®]	😢 +86 755 86707161 🔂 v	/ww.obdstar.com
OBDSTAR Technology Co., Ltd	. Tsinghua Science Park, North Section of High-tech Nanshan District, Shenzhen, 518	Industrial Zone, 0000, P.R. China
	SN:9	51499990029
TOYOTA/LEXUS V32.45		\sim
TOYOTA/LEXUS V32.43		
TOYOTA/LEXUS		
	Esc	Enter
		Enter
TOYOTA/LEXUS TOYOTA/LEXUS V32.45		
TOYOTA/LEXUS TOYOTA/LEXUS V32.45		
Manual Select Model		

OBDSTAR [®]	& +86 755 8	6707161 🚯 ww	/w.obdstar.com
OBDSTAR Technology Co., Ltd	◆ B-2. Tsinghua Science Park. North Secti Nanshan Distric	ion of High-tech In t, Shenzhen, 51800	dustrial Zone, 00, P.R. China
TOYOTA/LEXUS Manual Select System			
BLADE			\checkmark
PROXIMITY			
REMOTE			
		Esc	Enter
TOYOTA/LEXUS BLADE			
TYPE 1(67/68)			
TYPE 2(WITH G 72)			
TYPE 3(WITH H 8A/8E)			\checkmark
TYPE 4(4C)			
TYPE 5(AVANZA)			
TYPE 6(FRS)			
		Esc	Enter

OBDSTAR [®]	😵 +86 755 86707161	\varTheta ww	w.obdstar.com
OBDSTAR Technology Co., Ltd	B-2, Tsinghua Science Park, North Section of High Nanshan District, Shenzh	n-tech Ind en, 51800	lustrial Zone, 0, P.R. China
TOYOTA/LEXUS TYPE 3(WITH H 8A/8E)		_	
USA			
MIDDLE EAST			
EUROPE			\sim
	Es	SC	Enter

Function menu

Read Immo Data		\checkmark
Make Start Key		
Program Key		
Erase Key		
Replace Immobiliser ECU		
Replace Engine ECU		
Instructions	Esc	Enter







Button—Instructions

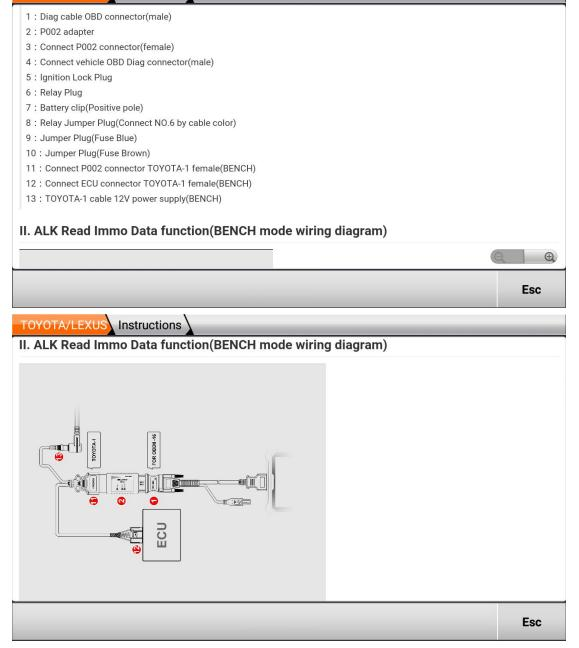
TOYOTA/LEXUS Instructions	
Instructions	
I.ALK Read Immo Data function equipment list	
	QQ
	Esc
TOYOTA/LEXUS Instructions	
8 ■ ● ● ● ● ● ● ● ● ● ● ● ● ● ● ● ● ● ●	
	Esc

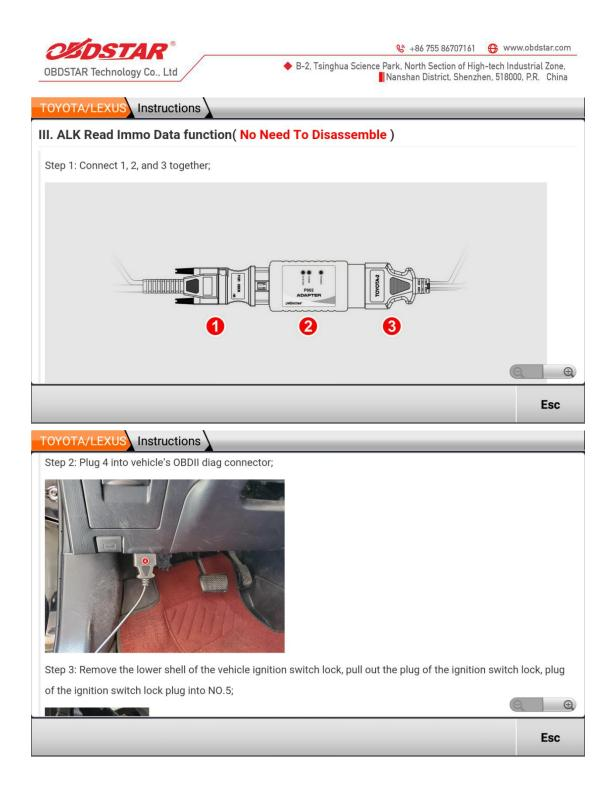


😵 +86 755 86707161 🛛 🔂 www.obdstar.com

B-2, Tsinghua Science Park, North Section of High-tech Industrial Zone,
 Nanshan District, Shenzhen, 518000, P.R. China

TOYOTA/LEXUS Instructions







😵 +86 755 86707161 🛛 🔂 www.obdstar.com

B-2, Tsinghua Science Park, North Section of High-tech Industrial Zone,
 Nanshan District, Shenzhen, 518000, P.R. China

TOYOTA/LEXUS Instructions Step 3: Remove the lower shell of the vehicle ignition switch lock, pull out the plug of the ignition switch lock, plug of the ignition switch lock plug into NO.5; Đ, Esc TOYOTA/LEXUS Instructions Step 4: Method 1: Unplug the IG2 relay, Connect 6 to the IG2 relay socket; Method 2: Unplug the vehicle fuse, Connect NO.6 and NO.8 by cable color, NO.9 and NO.10 are plugged into the cor responding fuse sockets(Choose according to the model); e.g. LEVIN by method 1: 雷凌 € Esc





😵 +86 755 86707161 🔀 www.obdstar.com

OBDSTAR Technology Co., Ltd

 B-2, Tsinghua Science Park. North Section of High-tech Industrial Zone, Nanshan District, Shenzhen, 518000, P.R. China

TOYOTA/LEXUS Instructions

Step 5: Remove the positive cable of the vehicle from the positive terminal of the battery (note: Don't short-circuit t

he positive cable with the vehicle body!!!), clamp the positive terminal with NO.7;



Step 6: Select Read Immo Data menu to read immo data and save it to the device(Select the saved data to generat e the start key, Then proceed to key programming), It is recommended to use the Key SIM to generate the start key; Step 7: Remove all the connections between the TOYOTA-2 cable and the vehicle, connect the positive capie or the Esc



Step 6: Select Read Immo Data menu to read immo data and save it to the device(Select the saved data to generat e the start key, Then proceed to key programming), It is recommended to use the Key SIM to generate the start key; Step 7: Remove all the connections between the TOYOTA-2 cable and the vehicle, connect the positive cable of the vehicle to the positive terminal of the battery, Select the saved Immo data to generate the start key, Then proceed t o key programming;

Ð,

Esc



😵 +86 755 86707161 🔂 www.obdstar.com

B-2, Tsinghua Science Park, North Section of High-tech Industrial Zone,
 Nanshan District, Shenzhen, 518000, P.R. China

Execute the function—Read Immo Data

Read Immo	Data		\sim
Make Start	Кеу		
Program Ke	y		
Erase Key			
Replace Imr	nobiliser ECU		
Replace Eng	ine ECU		
Instructions		Esc	Enter
TOYOTA/L	XUS Information		
This norm	unction is available by connecting the server, please ensure the Intern al.	et connection	is

CSD	STAR [®] & +86 755 8	86707161 🚯 w	ww.obdstar.com
OBDSTAR Te	chnology Co., Ltd	ion of High-tech l ct, Shenzhen, 518	ndustrial Zone, 000, P.R. China
TOYOTA/LE	XUS Information		
mode or me	is function requires the use of P002 adapter, TOYOTA-2 cable or TOYO e) cable. For the usage method, please check the operation instruction enu interface; nether the P002 adapter, TOYOTA-2 cable or TOYOTA-1 (BENCH mode ctly?	ns of this inte	rface
Instructions		Esc	Enter
TOYOTA/LE	XUS Read Immo Data	_	
TOYOTA/LE	Read Immo Data		



😵 +86 755 86707161 🕀 www.obdstar.com

B-2, Tsinghua Science Park, North Section of High-tech Industrial Zone,
 Nanshan District, Shenzhen, 518000, P.R. China

TOYOTA/LEXUS EUROPE

Please reenter the filename to save:

Toyota_0518152101_XXXX

1	2	3	4	5	6	7	8	9	0	×
q	w	е	r	t	у	u	i	ο	р	,
а	S	d	f	g	h	j	k	I		Û
z	x	с	v	b	n	m	-	-		/

Execute the function—Make Start Key

	_	
Read Immo Data		
Make Start Key		\sim
Program Key		
Erase Key		
Replace Immobiliser ECU		
Replace Engine ECU		
Instructions	Esc	Enter



😵 +86 755 86707161 🛛 💮 www.obdstar.com

B-2, Tsinghua Science Park, North Section of High-tech Industrial Zone,
 Nanshan District, Shenzhen, 518000, P.R. China

TOYOTA/LEXUS Make Start Key

1. This function can generate the Key SIM start key when all the keys are lost.

2. Using the Key SIM start key can replace the original car master key for key programming operations.

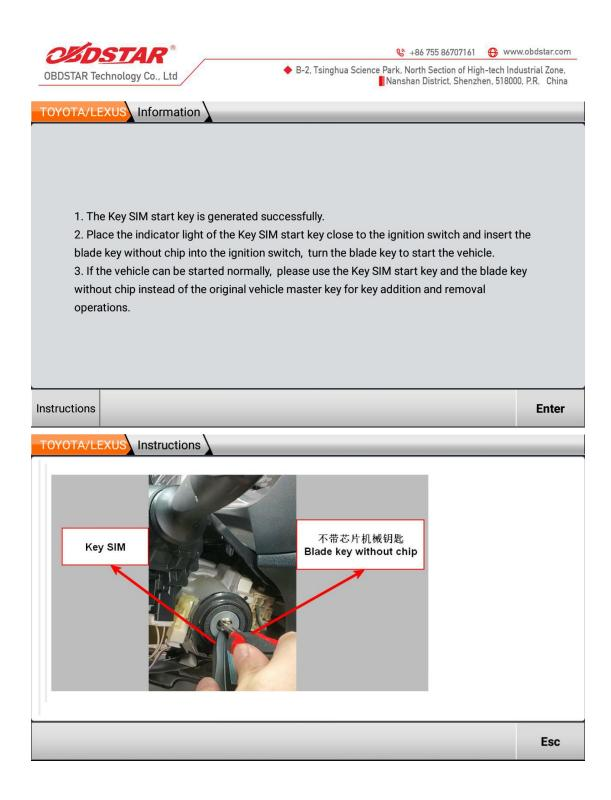
3. The Key SIM start key must be kept charged before it can be used, and it needs to be regenerated after power failure.

		Esc	Enter
Select immobiliser data	_	_	
File name 🛆	tin	ne	size
	2021/05 18:23	5/17	90 B
Toyota_0518144704_XXXX.BIN	2021/05 14:47	5/18	90 B
	2021/05 14:55	5/18	90 B
		,	
	File name Toyota_0517182318_XXXX.BIN Toyota_0518144704_XXXX.BIN	File name tin Toyota_0517182318_XXXX.BIN 2021/03 18:23 Toyota_0518144704_XXXX.BIN 2021/03 14:47 Toyota_0518145525_XXXX.BIN 2021/03 2021/03	Select immobiliser data time File name 1 Toyota_0517182318_XXXX.BIN 2021/05/17 18:23 Toyota_0518144704_XXXX.BIN 2021/05/18 14:47 Toyota_0518144704_XXXX.BIN 2021/05/18 14:47

	Esc	Enter
--	-----	-------

OBDSTAR -	😢 +86 755 86707161 🛛 🔂	www.obdstar.com
OBDSTAR Technology Co., Ltd	B-2, Tsinghua Science Park, North Section of High-tech Nanshan District, Shenzhen, 51	n Industrial Zone, 18000, P.R. China
TOYOTA/LEXUS Make Simulated	Card	
	Please connect Key Sim simulator.	
		Enter
TOYOTA/LEXUS Make Simulated	Card	
	Connecting, please wait	

OBDSTAR [®]	😢 +86 755 86707161 🛛 🔂 www.obdstar.com
OBDSTAR Technology Co., Ltd	B-2, Tsinghua Science Park, North Section of High-tech Industrial Zone, Nanshan District, Shenzhen, 518000, P.R. China
TOYOTA/LEXUS Make Simulated Card	
Nake Simulated Sala	
Loadir	g Module, please wait
TOYOTA/LEXUS Make Simulated Card	
Niake Simulated Card	
	0
	Ö
Generating the	8A simulated card, please wait





😵 +86 755 86707161 🔀 www.obdstar.com

B-2, Tsinghua Science Park, North Section of High-tech Industrial Zone,
 Nanshan District, Shenzhen, 518000, P.R. China

Execute the function—Program Key

Read Immo Data			
Make Start Key			
Program Key		\sim	
Erase Key			
Replace Immobiliser ECU			
Replace Engine ECU			
Instructions	Esc	Enter	
TOYOTA/LEXUS Information			
TOYOTA/LEXUS Information 1 master key is needed to erase or add other keys! How to identify master key and valet key? Insert key into ignition, if immobiliser light isn't bright, that is master key;if it is bright for 1 sec and then extinguished, that is valet key.			
How to identify master key and valet key? Insert key into ignition, if immobiliser light isn't bright, that is master key;if it	is bright for 1	sec	

OZDSTAR [®]	😢 +86 755 867071	61 💮 ww	w.obdstar.com
OBDSTAR Technology Co., Ltd	 B-2. Tsinghua Science Park, North Section of Nanshan District, She 	High-tech Ind enzhen, 51800	lustrial Zone, 0, P.R. China
TOYOTA/LEXUS Information			
Insert programmed master key,	switch ignition on, press ENTER to co	ontinue	
		Esc	Enter
TOYOTA/LEXUS Information			
TOYOTA/LEXUS Information			
			Enter

OBDSTAR [®]	😵 +86 755 86707161	😚 www.obdstar.com
OBDSTAR Technology Co., Ltd	 B-2, Tsinghua Science Park, North Section of High- Nanshan District, Shenzher 	tech Industrial Zone, n, 518000, P.R. China
TOYOTA/LEXUS Information		
Wait for about 60 seco	nds until the immobiliser lights turn off, Done.	
		Enter

Execute the function—Erase Key

Read Immo Data			
Make Start Key			
Program Key			
Erase Key		\sim	
Replace Immobiliser ECU			
Replace Engine ECU			
Instructions	Esc	Enter	

CADSTAR [®] & +86 755 86	707161 💮 wv	ww.obdstar.com	
OBDSTAR Technology Co., Ltd	on of High-tech Ir , Shenzhen, 5180	dustrial Zone, 00, P.R. China	
TOYOTA/LEXUS Information			
1 master key is needed to erase or add other keys! How to identify master key and valet key? Insert key into ignition, if immobiliser light isn't bright, that is master key;if it and then extinguished, that is valet key.	is bright for 1	sec	
	Esc	Enter	
TOYOTA/LEXUS Information This method can erase all keys except the master key which is in the ignition. Note: Each procedure must be completed within the specified time, otherwise, erasing will fail, press ENTER to continue			
	Esc	Enter	

OZDSTAR	😵 +86 755 86707161 🛛 😝 ww	w.obdstar.com
OBDSTAR Technology Co., Ltd	B-2, Tsinghua Science Park, North Section of High-tech Int Nanshan District, Shenzhen, 51800	dustrial Zone, 10, P.R. China
	-	
TOYOTA/LEXUS Information		
	ng operation within 120 sec, press ENTER to continue	
1.Remove the key f	rom ignition	
		Enter
TOYOTA/LEXUS Information		
Remove this master k	ey from ignition within 10 sec, press ENTER to continue	
		Enter

ØDSTAR°	😢 +86 755 86707161	w.obdstar.com
OBDSTAR Technology Co., Ltd	B-2, Tsinghua Science Park, North Section of High-tech Ind Nanshan District, Shenzhen, 51800	ustrial Zone, 0, P.R. China
TOYOTA/LEXUS Information		
	Erase success	
		Enter